

Accountability Through Data.





Table of Contents

- 3 A Message from Mayor Wamp
- 4 Crime in Hamilton County
- 5 Substance Misuse and Overdoses
- 6 Homelessness and Health
- 7-8 Sources









A Message from Mayor Wamp



"Embracing a data-driven philosophy will help us understand the core challenges facing our community.

Each statistic in this report represents a distinct story and a family whose lives have been forever changed. While much of this data is sobering, it is important for leaders in our community to confront the difficult reality of crime, drug abuse, and homelessness in order for Hamilton County to reach its potential."

Crime in Hamilton County

















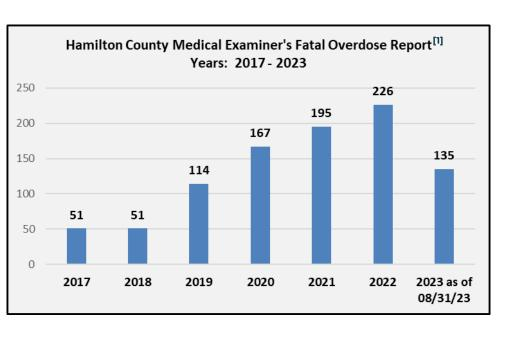
JANUARY 1 - AUGUST 31 2022 AND 2023		HAMILTON COUNTY Includes all agencies in Hamilton Co. Pop. 374,682						
CRIME*	2022	2023	% CHANGE					
AGGRAVATED ASSAULT	1141	1225	7.36%					
AUTO BURGLARY	2303	1710	-25.75%					
AUTO THEFT	1044	921	-11.78%					
BURGLARY	943	843	-10.60%					
MURDER	20	22	10.00%					
RAPE	115	113	-1.74%					
ROBBERY	169	142	-15.98%					
TOTALS:	5735	4976	-18.21%					

Breakdown of Crime by Municipality^[2]

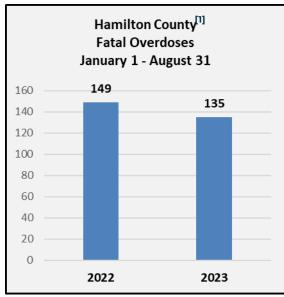
JANUARY 1 - AUGUST 31 2022 AND 2023	HAN	NCORPOI IILTON Co Lakesite au Pop. 121,33	OUNTY nd Walden	CHATTANOOGA Pop. 184,086			COLLEGEDALE Pop. 11,255			EAST RIDGE ** Pop. 21,936		
CRIME *	2022	2023	% CHANGE	2022	2023	% CHANGE	2022	2023	% CHANGE	2022	2023	% CHANGE
AGGRAVATED ASSAULT	135	142	5.19%	954	968	1.47%	8	16	100.00%	-	49	0.00%
AUTO BURGLARY	153	117	-23.53%	2058	1445	-29.79%	28	20	-28.57%	-	77	0.00%
AUTO THEFT	89	77	-13.48%	920	759	-17.50%	11	4	-63.64%	-	41	0.00%
BURGLARY	136	97	-28.68%	750	642	-14.40%	23	20	-13.04%	1	41	0.00%
MURDER	2	0	-100.00%	17	19	11.76%	0	2	N/A	-	1	N/A
RAPE	28	10	-64.29%	82	88	7.32%	3	2	-33.33%	1	9	0.00%
ROBBERY	6	6	0.00%	160	131	-18.13%	1	1	0.00%	-	3	0.00%
TOTALS:	549	449	-18.21%	4941	4052	-17.99%	74	65	-12.16%	-	221	-

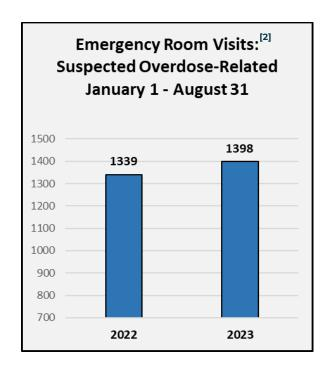
JANUARY 1 - AUGUST 31 2022 AND 2023	LOOKOUT MTN Pop. 2,070		RED BANK Pop. 11,959			SIGNAL MTN Pop. 8,883			SODDY DAISY Pop. 13,159			
CRIME *	2022	2023	% CHANGE	2022	2023	% CHANGE	2022	2023	% CHANGE	2022	2023	% CHANGE
AGGRAVATED ASSAULT	0	0	0.00%	30	30	0.00%	0	1	N/A	14	19	35.71%
AUTO BURGLARY	1	6	500.00%	28	23	-17.86%	9	2	-77.78%	26	20	-23.08%
AUTO THEFT	0	0	0.00%	13	28	115.38%	0	0	0.00%	11	12	9.09%
BURGLARY	1	1	0.00%	24	12	-50.00%	0	4	N/A	9	26	188.89%
MURDER	0	0	0.00%	0	0	0.00%	0	0	0.00%	1	0	-100.00%
RAPE	0	1	N/A	1	1	0.00%	0	0	0.00%	1	2	100.00%
ROBBERY	0	0	0.00%	2	1	-50.00%	0	0	0.00%	0	0	0.00%
TOTALS:	2	8	300.00%	98	95	-3.06%	9	7	-22.22%	62	79	27.42%

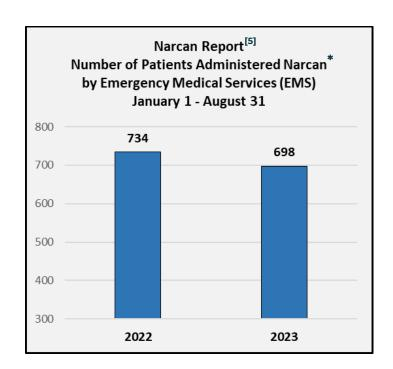
Substance Misuse and Overdoses Trends



Through August 31st of this year, there have been six times as many murders as fatal overdoses.

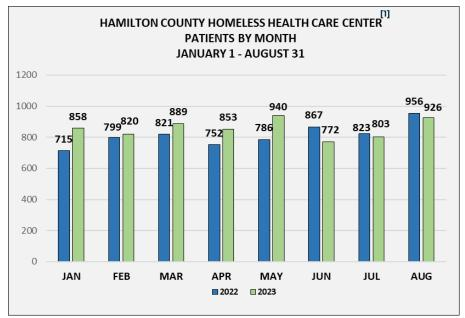




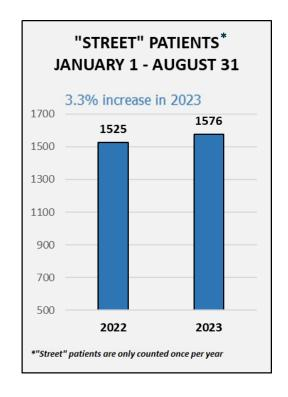


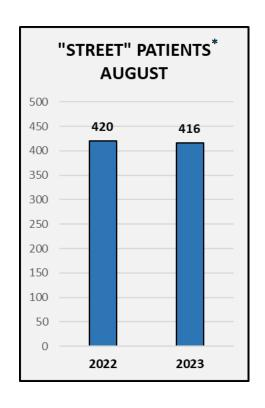
Homelessness and Health





CUMULATIVE PATIENTS							
JAN 1 - AUGUST 31							
2022 2023							
3,196 3,219							
0.72% increase							
Cumulative patients are only counted once per year							









Sources

CRIME AT-A-GLANCE

- [1] Population is a current estimate from https://www.census.gov/quickfacts/hamiltoncountytennessee All populations are an estimation.
- [2] All crime data provided by the respective Hamilton County municipal agency using their Records Management System. 2023 data is considered "operational" and subject to change.
- * Definitions of Crimes:

Violent Crimes: The FBI's Uniform Crime Reporting (UCR) Program defines violent crimes as those offenses that involve force or threat of force and is composed of four offenses: murder, rape, robbery, and aggravated assault.

Source: https://ucr.fbi.gov/crime-in-the-u.s/2019/crime-in-the-u.s-2019/topic-pages/violent-crime

Property Crimes: The FBI's Uniform Crime Report (UCR) Program includes the offenses of burglary, larceny-theft, motor vehicle theft, and arson. The object of the theft-type offenses is the taking of money or property, but there is no force or threat of force against the victims. Source: https://ucr.fbi.gov/crime-in-the-u.s/2019/crime-in-the-u.s/2

Part 1 Crime is defined by the National Uniform Crime Reporting Program and refers to serious crime that occur with regularity in all areas of the country and are likely to be reported to police. Part 1 violent crimes include homicide, rape, robbery, and aggravated assault. Part 1 property crimes include burglary, theft, and auto theft.

Source: https://ucr.fbi.gov/crime-in-the-u.s/2019/crime-in-the-u.s.-2019/topic-pages/offense-definitions

** East Ridge Police Department changed Record Management Systems in August 2022; therefore, 2022 data is not available.

SUBSTANCE MISUSE AND OVERDOSES

[1] - Fatal overdose data provided by the Hamilton County Medical Examiner's Office and the Hamilton County Health Department's Epidemiologists. You can find the epidemiologists overdose surveillance reports here:

https://health.hamiltontn.org/en-us/communityhealth/overdoseprevention.aspx

There may be additional suspected drug-related death data reported over this time period in subsequent reports as data is finalized.

Drug-related deaths are those deaths that the Hamilton County Health Department receives from the Hamilton County Medical Examiner's Office with a cause of death listed as an acute overdose or a death resulting from chronic drug abuse.

Acute overdose deaths are those deaths in which the Hamilton County Medical Examiner listed drugs (either an overdose or a toxicity) as a primary cause of death or contributing cause of death on the death certificate and in the medical examiner report. The Medical Examiner determines the cause of death and contributing cause of death following a thorough investigation, including (as appropriate): scene investigation, medical records review, external examination, autopsy, histology, and postmortem toxicology reports. Some deaths may have substances listed on the toxicology report in concentrations that are not high enough to result in or contribute to a death, and are therefore, not a cause of death; in these cases, these deaths do not count as an acute overdose death.

Chronic drug abuse deaths are those deaths in which the cause of death is due to chronic substance abuse and the individuals did not overdose at the time of death.

Jurisdiction: Currently, the Hamilton County Medical Examiner Office (which is also the Southeast Tennessee Regional Forensic Center) primarily handles deaths that occur within Hamilton County with occasional cases referred from adjoining counties. Those referred cases do not count in the Hamilton County statistics. Individuals who are injured or overdose in other counties, transported to a medical facility in Hamilton County and die in Hamilton County, will have their death certificate done by the Hamilton County Medical Examiner Office. Those cases are included in Hamilton County statistics. The converse also holds: an injury or overdose occurring in Hamilton County, with death in a different county or state, will be included in that jurisdiction's statistics, not Hamilton County.

[2] - Non-fatal data: All non-fatal overdose-related emergency department visits from Hamilton County hospitals were included in this data, regardless of the patient's county of residence. Data was pulled from ESSENCE - NSSP using the CDC All Drug Overdose (version 2) query, which includes relevant ICD-10-CM codes, ICD-9-CM codes, SNOMED codes, and relevant terms in the chief complaint free text field.

There may be additional suspected nonfatal overdose-related emergency department visit data reported over this time period in subsequent reports as data is finalized.

- [3] Hamilton County Emergency Medical Services (EMS) NARCAN data provided by EsoSuite.
- * "Narcan is the brand name for naloxone, the medication designed to reverse an opioid overdose. This means that it attaches to opioid receptors and reverses and blocks the effects of other opioids. Naloxone can quickly restore normal breathing to a person if their breathing has slowed or stopped because of an opioid overdose. But, naloxone has no effect on someone who does not have opioids in their system and it is not a treatment for opioid use disorder. Examples of opioids include heroin, fentanyl, oxycodone (OxyContin), hydrocodone (Vicodin and morphine."

Source: National Institute on Drug Abuse; National Institutes of Health; U.S. Department of Health and Human Services. https://nida.nih.gov/publications/drugfacts/naloxone



Sources

HOMELESSNESS AND HEALTH

[1] - Hamilton County's Homeless Health Care Center data provided by eClinicalWorks from the Hamilton County Health Department.

* Homelessness Housing Status Definitions

Homeless Shelter – Patients who are living in an organized shelter for individuals experiencing homelessness. Shelters that generally provide meals and a place to sleep are regarded as temporary and often limit the number of days or the hours of the day that a resident may stay at the shelter.

Transitional Housing – Transitional housing units are generally small units (six people is common) where people transition from a shelter and are provided extended, but temporary, housing stays (generally between 6 months and 2 years).

Doubled Up – Patients who are living with others. The arrangement is considered to be temporary and unstable, though a patient may live in a succession of such arrangements over a protracted period.

Street – Patients who are living outdoors, in a vehicle, in an encampment, in makeshift housing/shelter, or in other places generally not deemed safe or fit for human occupancy.

Permanent Supportive Housing – Permanent supportive housing usually is in service-rich environments, does not have time limits, and may be restricted to people with some type of disabling condition.

Other – Patients who were housed when first seen during the year and were no longer homeless, but who were still eligible for the program because they experienced homelessness during the previous 12 months.

Unknown – Patients known to be experiencing homeless whose housing arrangements are unknown.

Table of Contents page photos contributed by J. Adams. J. Adams fell in love with photography as a student at the Baylor School. Two decades later he has found both passion and peace through visual storytelling. He has been a creative professional for over 15 years; managing social media platforms, videography, graphic design, photography, and other digital media needs for numerous civic and nonprofit clients throughout the southeast. He currently serves as the City of Chattanooga's Creative Media Specialist.

Message from Mayor Wamp page photo contributed by Hamilton County employee and local photographer, Shelia Cannon.

Hamilton Counted created by Senior Data Analyst Jennifer Baggett



